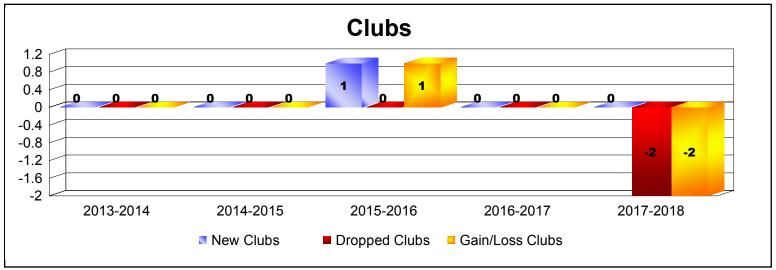
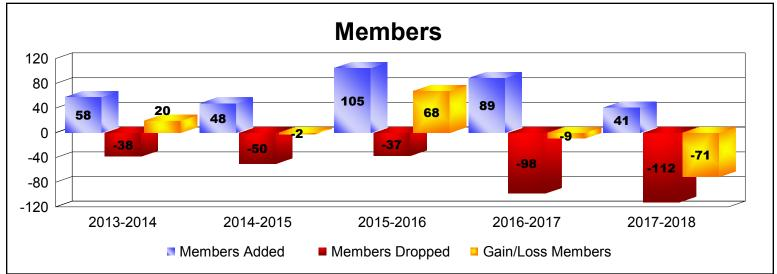
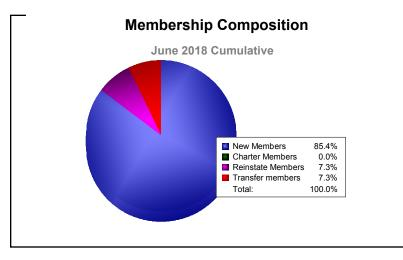
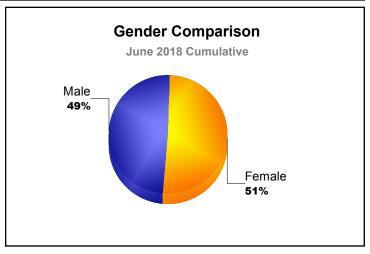
District 60 A GUYANA As of June 2018 Cumulative

Year	New Clubs	Dropped Clubs	Gain/ Loss Clubs	New Members	Charter Members	Reinstate Members	Transfer Members	Total Member Added	Total Members Dropped	Gain/ Loss Members
2013-2014	0	0	0	56	0	2	0	58	-38	20
2014-2015	0	0	0	46	0	2	0	48	-50	-2
2015-2016	1	0	1	74	27	3	1	105	-37	68
2016-2017	0	0	0	78	1	10	0	89	-98	-9
2017-2018	0	-2	-2	35	0	3	3	41	-112	-71
Average	0	0	0	58	6	4	1	68	-67	1

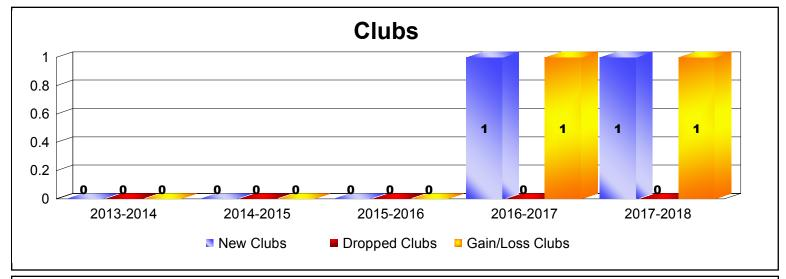


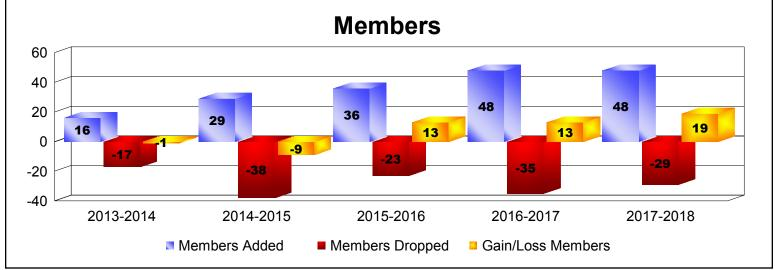


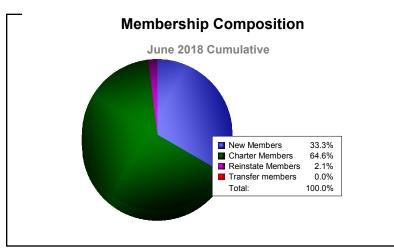


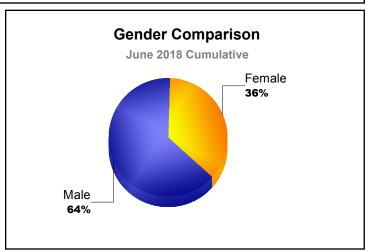


Year	New Clubs	Dropped Clubs	Gain/ Loss Clubs	New Members	Charter Members	Reinstate Members	Transfer Members	Total Member Added	Total Members Dropped	Gain/ Loss Members
2013-2014	0	0	0	16	0	0	0	16	-17	-1
2014-2015	0	0	0	27	1	1	0	29	-38	-9
2015-2016	0	0	0	35	0	0	1	36	-23	13
2016-2017	1	0	1	25	22	1	0	48	-35	13
2017-2018	1	0	1	16	31	1	0	48	-29	19
Average	0	0	0	24	11	1	0	35	-28	7

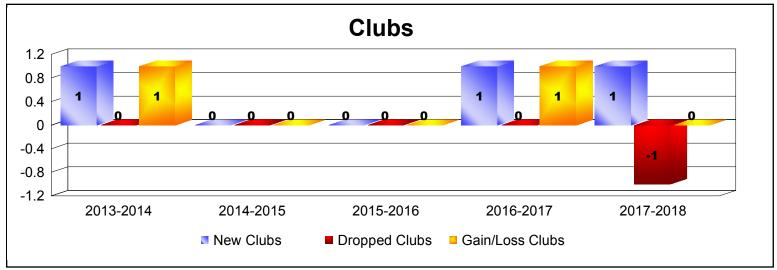


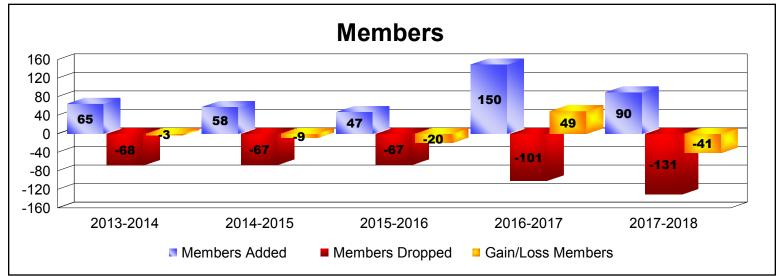


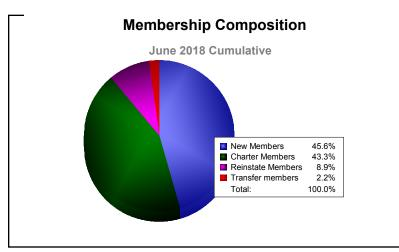


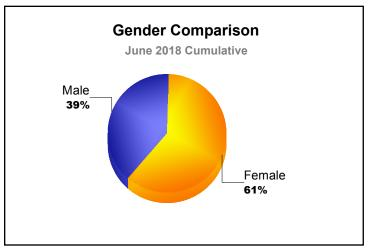


Year	New Clubs	Dropped Clubs	Gain/ Loss Clubs	New Members	Charter Members	Reinstate Members	Transfer Members	Total Member Added	Total Members Dropped	Gain/ Loss Members
2013-2014	1	0	1	37	26	1	1	65	-68	-3
2014-2015	0	0	0	45	2	7	4	58	-67	-9
2015-2016	0	0	0	40	0	4	3	47	-67	-20
2016-2017	1	0	1	115	29	3	3	150	-101	49
2017-2018	1	-1	0	41	39	8	2	90	-131	-41
Average	1	0	0	56	19	5	3	82	-87	-5









MBR0065 Page 3 of 3 8/27/2018 9:21:59AM